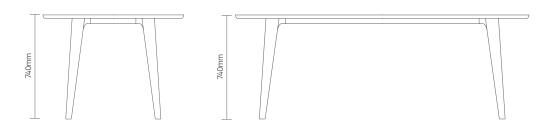
Allermuir Product Range



Pache Design by Allermuir

Pache is a beautiful family of café tables. Round, square and soft chamfered rectangular shaped tables are available in a variety of finish options. The tables' elliptical solid ash legs can be left clear, stained or colour washed, complemented by a range of accent colours including Coral, Peacock Blue, Basalt, Sage, Pebble, Stone or White powder coat available to use on the aluminium frame. The option of a sliding bag hook is a stylish yet functional addition.






Design Allermuir

Our team of talented in house designers is responsible for creating elegant, innovative furniture designs that not only look beautiful, but minimise the impact on the world around us.

Constantly exploring new product trends and keeping up to date with the latest innovations in technology and materials, our design team creates world class designs of the highest quality. Allermuir

Dimensions



Allermuir

Standard Features

25mm MFMDF top with a clear edge profile
25mm Laminate faced MDF core top with
a clear edge profile
25mm Laminate faced Plywood core top
with a clear finish exposed edge detail
Solid ash legs with a clear finish
Aluminium framework available in a
selection of powder coats
Plastic glides

Optional Features

Solid Ash legs can be stained or colour washed

Edge References



Ref Group Number 46

25mm MDF core, specified melamine face and counterbalance. The edge is clear finish as standard.

Environmental Performance

Material Content

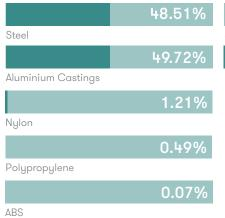
Components are constructed of the following

Recycled Content

Contains up to 47.00% of Recycled Material

Recyclability

The range is 99% recyclable



	24.5%
Steel	
	22.5%
MFC	

99%

Allermuir

Finish Options

Solid Ash legs available in Black colour wash Aluminium framework available in White, Black, Sage, Basalt, Peacock Blue, or Coral powder coat.

Leg Finish



Solid Ash

Aluminium Framework Finishes



Colour Washes Based on Ash



Back to Black Wash